
Starting the year well Best Practice for Exams and MIS Staff



@GatewayQuals

www.gatewayqualifications.org.uk

enquiries@gatewayqualifications.org.uk



Meet the Customer Excellence Team



Ellie Heath
Customer
Excellence
Manager



Joe Baker
Customer
Excellence
Team Leader



Lola Olawuyi
Customer
Excellence
Officer



Narin Riza
Customer
Excellence
Officer



Lucy Peoples

Customer

Excellence

Officer

Session Purpose

Registrations and selecting units

Rules of combination

Utilising reports and tools

Top Tips

Questions



Awarding Model

Registering learners and selecting units in MyQuartz

Learner Portfolio of evidence assessed by tutor/assessor

EQA request sample portfolios from Centre for verification

Rules of Combination check

Internal Quality
Assurance of
Assessment decision
and learner evidence

Verification complete and results processed if successful

Learner completes portfolio of evidence

Learner results submitted and unclaimed learners withdrawn Learner results awarded and certificates issued to Centres.

slido

Please download and install the Slido app on all computers you use





How comfortable are you with registrations and selecting units?

(i) Start presenting to display the poll results on this slide.

Registering Learners



Registrations Tips

Ensure all requests for anyone requiring MyQuartz account are made to the Customer Excellence Team all accounts must be created with an individual business address

Be aware of registration deadlines (to avoid late fees)

Be aware of Fees and Charges

Use Centre Registration Report to avoid registration duplications

Make sure all learner fields are correct and consistent particularly if planning to register on more than one qualification.

Check spelling of names are accurate, and if a typo is noticed post registrations (but preaward entering), inform the Customer Excellence Team prior to claim submission



Selecting and Amending Units





Selecting Units Tips

Selections and final amendments are complete by the cohort end date

If cohort durations require amending to allow further amendment, simply contact the Customer Excellence Team

Ensure to check unit requirements prior to teaching by checking the published qualification specification

Ensure all units you wish to deliver are all available in the same qualification size

Once units are selected and finalised, proceed to use the ROC Checker Tool to ensure certainty that learners will achieve the full registered aim if those units selected are awarded

The ROC Checker operates on the registered units on the cohort ONLY

Select all units covering all learner pathways should the units vary per learner



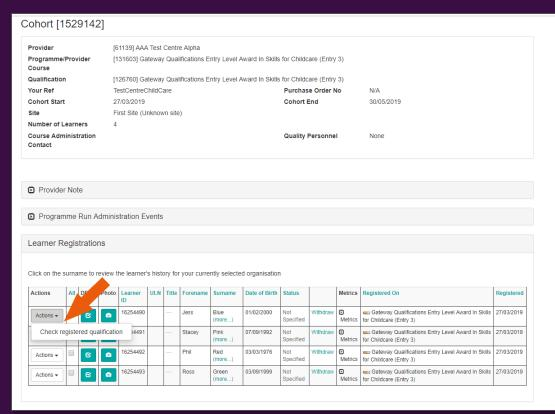


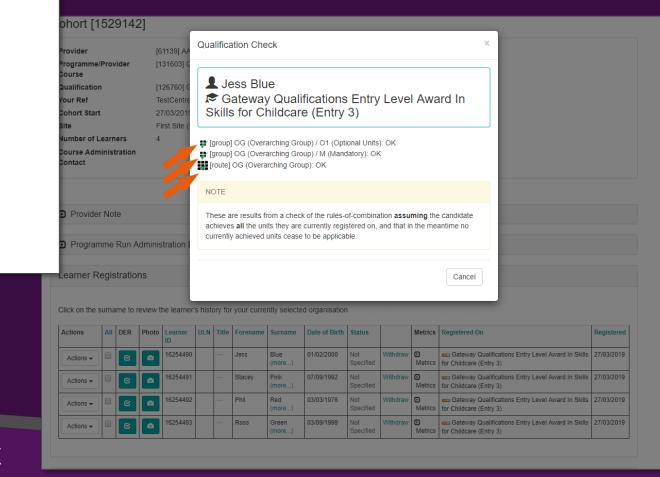


Do you know how to use the Rules of Combinations (ROC) checker?

i) Start presenting to display the poll results on this slide.

Rules of Combination (ROC)







Next Time...

Registering learners and selecting units in MyQuartz

Rules of Combination check

Learner completes portfolio of evidence

Learner results submitted and unclaimed learners withdrawn

Internal Quality
Assurance of
Assessment decision
and learner evidence

Learner Portfolio of evidence assessed by tutor/assessor

EQA request sample portfolios from Centre for verification

Verification complete and results processed if successful

Learner results awarded and certificates issued to Centres.



Contact information

Website



https://www.gatewayqualifications.org.uk/

Customer Excellence Team



registrations@gatewayqualifications.org.uk



01206 911 220













